



- Fall 2016 Enrollment Picture
- Budgetary Outlook
- Student Success Update
- Moving Forward



Enrollment Fall only				
OVERALL	<u>FTE</u>		Head Count	
Undergraduate	3066.8		3972	-1.5%
Graduate	216		394	-0.3
TOTAL	3282.8	-5.7%	4366	-1.4%
UNIVERSITY CAMPUS				
Undergraduate	2291.6		2567	-7.0%
Graduate	216		394	-0.3%
TOTAL	2507.6	-7.5%	2961	-6.1%
CITY COLLEGE				
Undergraduate	775.2	+0.8%	1405	+10.2%



# The Yellowstone County Effect

HEADCOUNT	nty matters!	he Yellows	stone Cou	nty Effect
HEADCOUNT	Fall 2013	Fall 2014	Fall 2015	Fall 2016
Campus Code	End of Term	End of Term	End of Term	Census
Concurrent Enrollment (High School Connections)		52	82	247
University Connections	164	172	164	123
Grand Total	164	222	243	362
Students in Both Concurrent Enrollment and University Co	onnections:	2	3	8

Geographic Origins	Yellowstone	Other	Out of	Non-resident
	County	<b>MT</b> Counties	State	
University Campus	1455	1038	366	102
City College Campus	905	415	81	4
Total Enrolled	2360	1453	447	106
Percent of Total	54.1	33.3	10.2	2.4



## Enrollment Highlights

- The overall campus-wide **ethnic diversity increased by 3.6 percent to 634 students**, currently 14.5 percent of the student population.
- Hispanic students attending rose 5.5 percent when compared to the previous year. The 210 students accounted for 4.8 percent of the student population
- Headcount at City College increased by 130 students, 10.2 percent.
  Yielding an FTE increase of 0.8 percent.
- First-time Freshmen on the University campus are up 1.9 percent.

#### ENROLLMENT & BUDGET BRIEFING - 10/06/2016



# **STATE UNIVERSITY BILLINGS**

Census

Campus and Student Type	MSUB Budget Target	Fall 2016 CENSUS	Current % of Target
University Campus			
Residents	2320	2182	94%
Undergraduate	2122	1983	93%
Graduate	198	199	101%
WUE	210	189	90%
Nonresidents	105	407	0.20/
	165	137	83%
Undergraduate	148	120	81%
Graduate	17	17	98%
Total University Campus	2695	2508	93%
City College			
Residents	699	726	104%
WUE	37	33	89%
Nonresidents	13	16	120%
Total City College	749	775	103%
Total MSU-Billings			
Residents	3019	2909	96%
WUE	247	222	90%
Nonresidents	178	152	86%
Grand Total	3444	3283	95%

ENROLLMENT & BUDGET BRIEFING - 10/06/2016

- Graduate Studies is ahead of budget target
- City College is ahead of budget, due in large part to the Yellowstone County effect
- WUE and non-residents fell well below the budget target



# Budgetary Outlook: FY 2016-2017

- FY 2016-2017 tuition shortfall is covered
  - UBC & EBC planned for FTE decrease
  - Enrollment Reserve will cover revenue shortfall
- Important Reminder
  - Final enrollment numbers and tuition revenue depend on spring enrollment

#### ENROLLMENT & BUDGET BRIEFING - 10/06/2016





### Budgetary Outlook: 2017-2019 Biennium

- Enrollment decline *will impact* FY 2017-2019 biennium budget
  - Tuition Revenue
  - State Appropriation
- University Budget Committee work AY 2016-2017






#### Budget Investment Principles

- Maximize impact on our students and invest in their long-term success
- Work diligently within our shared governance process and current contracts
- Involve and engage the entire campus community in balancing our budget
- Ensure strategic investments and allocations are not unilateral or opportunistic

#### ENROLLMENT & BUDGET BRIEFING - 10/06/2016






# Student Success Efforts

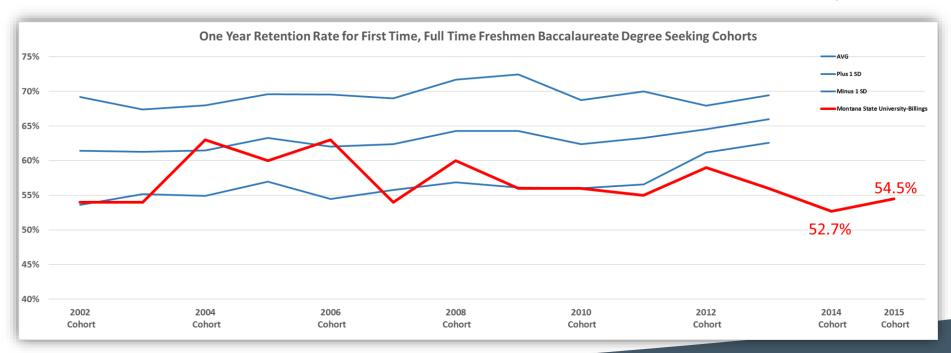
- Gateways to Completion, John Gardner
- Supplemental Instruction Support
- Early Alert System
  - Academic Alert System
  - See Something, Say Something
- Yellowstone Emergency Pantry
- Client Relationship Management System
- Faculty & Staff Advising
- Peer Leaders
- Enhanced Orientation

#### ENROLLMENT & BUDGET BRIEFING - 10/06/2016





#### Our efforts continue to make a difference to our students and our region!





#### Our efforts continue to make a difference to our students and our region!

- Board of Regents approve new RN to BSN program at MSU Billings
- City College announces Pharmacy Tech program in conjunction with Missoula College
- Discussions have begun to develop the region's first
   Occupational Therapy Program



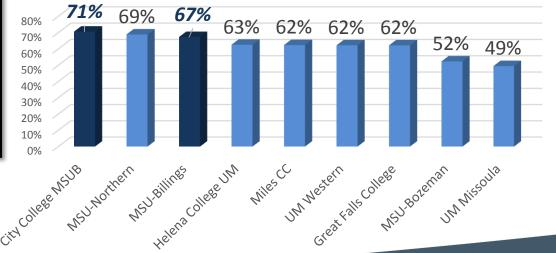


#### Our efforts continue to make a difference to our students and our region!



Mathew Tucker went from 2014 Skills USA champion to serving the greater Billings community as a valuable employee Staley's Tire.

Source: MUS Data Warehouse https://mus.edu/data/WorkforceTool/default.asp Percent of MUS graduates Employed in Montana in All 4 Quarters within one year of graduation







# Thank you